The **SILVERSTEIN**



1559 SQ.FT.



3 - 4 BEDROOMS



2.5 BATHROOMS

18'



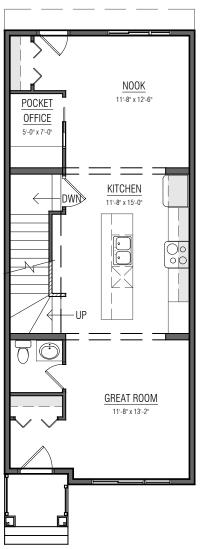
CRAFTSMAN

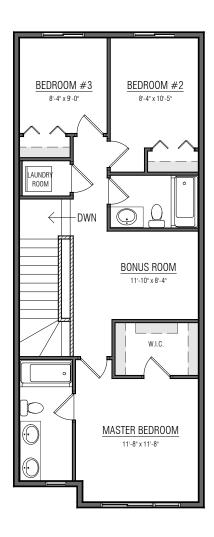
MAIN FLOOR


UPPER FLOOR 791 SQ.FT.

OTHER **ELEVATIONS**









PRAIRIE CONTEMPORARY - SECORD/ELLIS



TRADITIONAL FARMHOUSE - SECORD/ELLIS





Copyright © Lincolnberg Master Builder, 2020. Revised November 10, 2023 11:59 AM. This plan is the property of Lincolnberg Master Builder. Floorplans, specifications and dimensions shown are approximate, and are subject to change without notice. All rights reserved, including the right to reproduction in whole or in part. Rendering(s) are artist concept only. E. & O.E.

SILVERSTEIN OPTIONS

MAIN FLOOR OPTIONS

BASEMENT **DEVELOPMENT**

BASEMENT SUITE **DEVELOPMENT**

SIDE ENTRY

POCKET
OFFICE
5-0° x 7'-0°

DWN

UP

